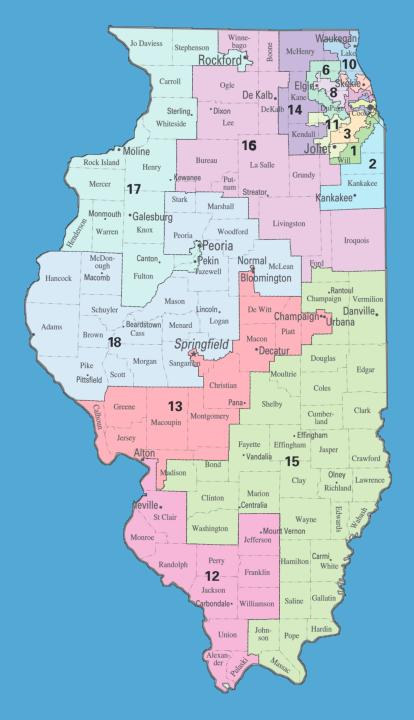


IL Count Me In 2020 Program

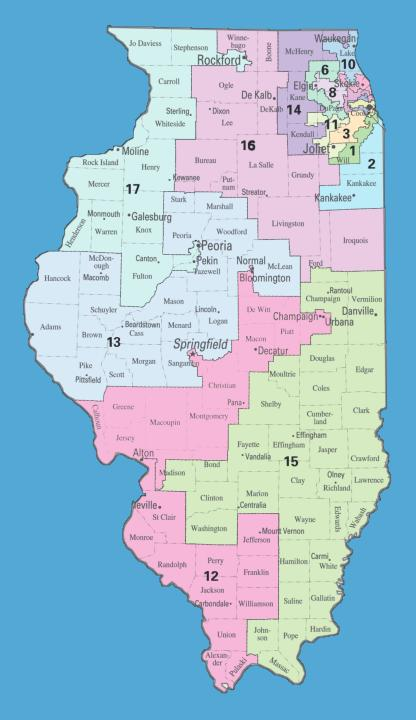


December 5, 2019 #ILCountMeIn2020

Forefront We are a statewide membership organization that serves 1,100 members who are Illinois grantmakers and non-profit organizations in supporting a vibrant social impact sector for all the people of Illinois. **Democracy** Initiative Civic Engagement Census 2020 IL Count Me In IL Count Me In 2020 Statewide 2020 Funders' **Voter Education Voter Registration** Advocacy Collaborative Coalition Anita Banerji, Director of Democracy Initiative Yoselyn Ovalle, Associate Manager of Democracy Initiative



This is Illinois' Congressional Map right now.



Imagine Illinois losing a Congressional district.

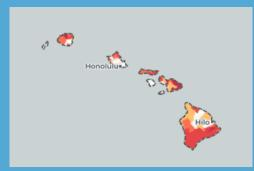


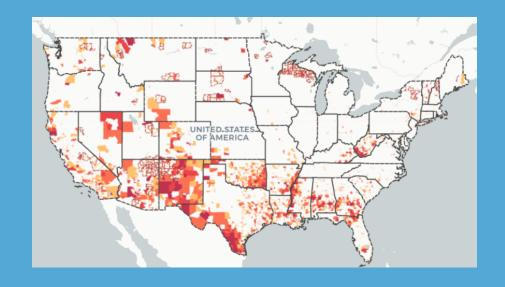
Now imagine what will happen if we lose 2, which is what could happen if everyone isn't counted.

Why is Census Data Important?

- O Steven Romalewski CUNY
 Hard to Count Mapping
 Tool (
 https://www.censushardtocountmaps2020.us/)
- O Congressional representation







Importance of the Census

- O Federal funds are distributed based on Census data
- Andrew Reamer Study Counting for Dollars 2020: The Role of the Decennial Census in the Geographic Distribution of Funds

(https://bit.ly/2N1r4ij)

O Andrew Reamer Study – Census-Guided Financial Assistance To Rural America

(https://bit.ly/32tXbvp)

THE GEORGE WASHINGTON INSTITUTE OF PUBLIC POLICY

THE GEORGE WASHINGTON UNIVERSITY

WASHINGTON, DC

Counting for Dollars 2020

16 Large Federal Assistance Programs that Distribute Funds on Basis of Decennial Census-derived Statistics (Fiscal Year 2015)


United States

Total Program Obligations: \$589,695,029,211

Per Capita: \$1,838 (see note on proper use)

CFDA#	<u>Program Name</u>	Dept.	Type	Recipients	<u>Obligations</u>
93.778	Medical Assistance Program (Medicaid)	HHS	Grants	States	\$311,975,766,352
10.551	Supplemental Nutrition Assistance	USDA	Direct	House-	\$69,489,854,016
	Program (SNAP)		Pay	holds	
93.774	Medicare Part B (Supplemental Medical	HHS	Direct	Providers	\$64,176,725,988
	Insurance) – Physicians Fee Schedule		Pay		
	Services				
20.205	Highway Planning and Construction	DOT	Grants	States	\$38,331,904,422
14.871	Section 8 Housing Choice Vouchers	HUD	Direct	Owners	\$19,087,549,000
			Pay		
84.010	Title I Grants to Local Education Agencies	ED	Grants	LEAs	\$13,859,180,910
10.555	National School Lunch Program	USDA	Grants	States	\$11,560,852,485
84.027	Special Education Grants (IDEA)	ED	Grants	States	\$11,233,112,681
93.767	State Children's Health Insurance	HHS	Grants	States	\$11,089,152,000
	Program (S-CHIP)				

Each State stands to lose an average of \$1,800 per year for each person who goes uncounted. For Illinois, this could be close to \$1,400 a person, per year.



These are some of the services funded by money we receive based on our census count.

HOW DOES AN UNDERCOUNT HAPPEN?

HARD-TO-COUNT POPULATIONS

UNDOCUMENTED INDIVIDUALS

RENTERS

RURAL COMMUNITIES

CHILDREN UNDER 5

IMMIGRANT COMMUNITIES

THE HOMELESS

LOW-INCOME COMMUNITIES

PEOPLE OF COLOR

SENIORS

HARD-TO-COUNT GROUPS IN RURAL AMERICA

- CHILDREN UNDER 5
- FARM WORKERS
- IMMIGRANTCOMMUNITIES
- SENIORS

- RENTERS
- VETERANS
- THE HOMELESS
- PEOPLE WITH DISABILITIES

HARD-TO-COUNT GROUPS IN RURAL AMERICA – CONTINUED

- MILLENIALS
- MINORITIES
- SNOWBIRDS
- REFUGEES

- YOUNG ADULTS
- PEOPLE LIVING IN POVERTY
- LANGUAGECONSTRAINED

RURAL COMMUNITIES

- 1 in 10 Illinoisans live in rural America.
- Roughly 12% of Illinois population lives in rural American.
- Maine has the largest rural population in the United States.
- The Farm Bureau and the farming community can be incredible sources for Census outreach efforts.

CHALLENGES TO THE 2020 CENSUS

Census Challenges

- o Tech
 - O Societal Digital Divide
 - O Rotary phones won't work for self- response
- o Legal
 - O Disinformation and Misinformation
 - O Citizenship Question

- o Operations
 - o Incomplete Testing
 - O Leadership Changes

- o Funding
 - Annual FederalAppropriations



IL COUNT ME IN 2020 NATIONAL & STATE EFFORTS

Leadership Conference on Civil and Human Rights

- Census Counts Campaign
- States Count Program
- Regional Census convenings
- Forefront national partner
- www.censuscounts.org



IL Count Me In 2020 Statewide Advocacy Coalition

- 40 organizations
- Four Working Groups
- Communications/Messaging Working Group
 - Communications Toolkit
 - "Come to Your Census" Art Event
- www.ilcountmein2020.org

IL Count Me In 2020 Funders' Collaborative

- 22 IL Foundations
 - Co-chairs: Field Foundation & Polk Bros. Foundation
- Funded 42 GOTC organizations statewide
- https://bit.ly/32rdp8n





ILLINOIS GOVERNMENT EFFORTS

IL Complete Count Commission

- Via the IL Secretary of State
- 22 Members from across the State
- www.illinoiscensus2020.com



IL Census Office at IDHS

- State Census Advisory Panel
- Two State Co-coordinators
- State Connectivity
- 19 Statewide Regional Intermediaries
- www.census.lllinois.gov



Census Bureau's 2020 Roll Out

- o January-March 2020 Awareness Campaign
- o May-June 2020 Reminder Phase

o March-May 2020 Motivation Phase o June-August 2020 Thank You Phase







IL Count Me In 2020

Contact: Anita Banerji and Yoselyn Ovalle Forefront

> abanerji@myforefront.org yovalle@myforefront.org







myforefront.org

ilcountmein2020.org

ILLINOIS COUNT ME IN